Strotmeyer et al. Injury Epidemiology

https://doi.org/10.1186/s40621-019-0223-x

**Open Access** 

# Injuries among Amish children: opportunities for prevention

(2019) 6:49



Stephen Strotmeyer<sup>1\*</sup>, Abigail Koff<sup>2</sup>, Joshua N. Honeyman<sup>3</sup> and Barbara A. Gaines<sup>1</sup>

# Abstract

**Objectives:** The purpose of this study was to examine the injury risk patterns among Amish children, many of whom may be exposed to uncommon injuries and limited access to care due to their agrarian lifestyle and remote communities.

Design: Retrospective Chart Review.

**Methods:** With IRB approval, we performed a retrospective review of Amish patients age  $\leq$  12 years presenting to a level I pediatric trauma center between January 1, 2005, and December 31, 2015. Data abstracted from the institutional trauma registry and electronic medical record were analyzed using descriptive statistics and univariate/ multivariate analysis.

**Results:** One hundred eighty-three Amish children were admitted, and 2 died from injuries. Patients were 72.1% male; the median age was 5 (IQR 3–8); median injury severity score (ISS) was 9 (IQR 4–14), Most injuries were the result of blunt force trauma (91.8%). The most frequent mechanisms were falls (42.6%), followed by animal-related (15.3%), and buggy (12.5%). Most injuries occurred at home (44.4%) or on a farm (33.9%). Hay hole falls were a unique source of injury with a high ISS (12; IQR 6–17). The overall median length of stay (LOS) was 2 days (IQR 1–3), with animal-related injuries associated with the longest LOS (3 days; IQR 1–4.75).

**Conclusions:** The majority of injuries among Amish children are due to falls. Hay hole falls and animal-related injuries result in the highest ISS and longest LOS. These findings identify the farm as a potential target for culturally appropriate interventions for risk modification.

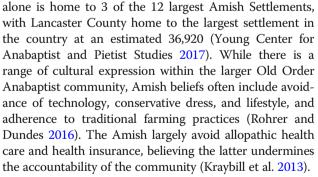
Keywords: Amish, Injury, Trauma, Pediatric

# Introduction

Trauma is the leading cause of death in children older than 1 year (Center for Disease Control and Prevention 2015), and hospitalizations for pediatric trauma patients contribute over \$6 billion to medical expenditures in the United States ["Children's Safety Network Report on Preventing Adolescent Injury: The Role of Health Plans."] (Jones 1990). Currently, there is limited data in the literature on the etiology and impact of trauma in the pediatric Amish community.

Pennsylvania and Ohio are home to the largest collection of Amish settlements in the United States, with an estimated 97,000 Amish children and adults. Pennsylvania

 $^1\text{UPMC}$  Children's Hospital of Pittsburgh, 4401 Penn Avenue, Faculty Pavilion, 07-63, Pittsburgh, PA 15224, USA



Previous studies have investigated mechanisms of injury in the Amish community, identifying the rural agrarian lifestyle and utilization of horse-drawn buggies as unique mechanisms of injury in this population (Vitale et al. 2006). Previous pediatric studies focused on farm-related injuries established that children in agrarian



© The Author(s). 2019 **Open Access** This article is distributed under the terms of the Creative Commons Attribution 4.0 International License (http://creativecommons.org/licenses/by/4.0/), which permits unrestricted use, distribution, and reproduction in any medium, provided you give appropriate credit to the original author(s) and the source, provide a link to the Creative Commons license, and indicate if changes were made. The Creative Commons Public Domain Dedication waiver (http://creativecommons.org/publicdomain/zero/1.0/) applies to the data made available in this article, unless otherwise stated.

<sup>\*</sup> Correspondence: stephen.strotmeyer@pitt.edu

Full list of author information is available at the end of the article

communities often assume responsibility for farming and animal husbandry tasks, placing them at risk for potential work-related injury at a young age (Tevis 1994). Also, the farm and barn environments are often sites of play and recreation, increasing risk exposure (Fisher et al. 2001). However, even within agrarian communities, Amish children exhibit a unique spectrum of injury given cultural limitations on usage of technology and farming, as well as decreased access to care and health insurance (Hubler, Hubcey, 2002).

One study focusing on the pediatric Amish community specifically, identified falls as the leading cause of injury, specifically through hay holes (Vitale et al. 2006), prompting further studies (Engbrecht et al. 2016) and interventions (Batra et al. 2018). Haylofts are storage areas on the second story in barns in which hay is kept, and hay holes are holes in the floor of the lofts utilized to drop hay to the animals below.

As a stand-alone children's hospital, UPMC Children's Hospital of Pittsburgh has a large catchment area overlapping large Amish populations (Fig. 1.), we reviewed our experience with pediatric trauma in the Amish population, focusing on the mechanism and outcome of the injury.

# Methods

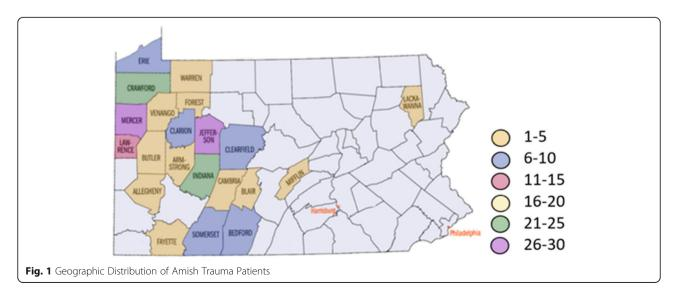
Following approval from the Institutional Review Board of the University of Pittsburgh School of Medicine (PRO16100577), a retrospective review of the inpatient medical record and the institutional trauma registry was performed. We identified all Amish patients aged 12 years and younger admitted to Children's Hospital of Pittsburgh for traumatic injuries between January 1, 2005, and December 31, 2015.

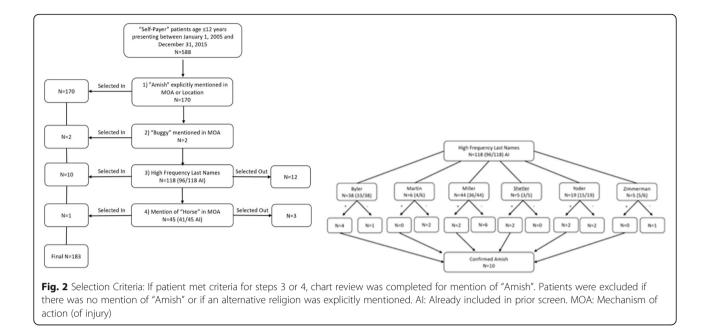
From an initial cohort 588, patients were screened for inclusion into the study through a series of selection Page 2 of 6

criteria (Fig. 2.) including mention of "Amish" in either mechanism of injury or location, mention of "buggy", high frequency last names, and mentions of "horse", "farm", or "gun". Patient charts were then checked for the religion section of "Patient Information". If it stated Amish, they were ruled in. If it stated any other specific religion, they were ruled out. If it said unspecified or was blank, History & Physical Exam and progress notes were checked for a mention of Amish in social history or assessment.

Data abstracted from the trauma registry and electronic medical record included: age, sex, past medical/ surgical history, date of injury, time of injury, time from injury to presentation for care, postal code where injury occurred, location where injury occurred (e.g. home, farm, road), location of first medical care, mechanism (fall, MVC, animal, buggy, pedestrian, bicycle, machinery, recreational vehicle), documented use of protective equipment (if applicable), activation trauma level, injuries, injury severity score, initial GCS, radiologic studies obtained (trauma series, number of CT scans, number of MRI), hospital admission, length of stay, ICU admission, operative procedures, total hospital charges, disposition (e.g. home, rehab), and residual disability.

Prior to analysis, all data were exported to an electronic spreadsheet for further data cleaning and coding. Descriptive statistics were used to describe demographic information. That is, frequencies and proportions were reported for categorical variables, while the means and standard deviations or 95% confidence intervals (CI) were reported for continuous variables. Paired student ttests were used to determine if there were any significant differences between the observations. All statistical analyses were performed using SPSS Version 25 [IBM Corp. Released 2017. IBM SPSS Statistics for Windows, Version 25.0. Armonk, NY: IBM Corp.].





# Results

Between January 1, 2005, and December 31, 2015, 183 Amish children were evaluated for traumatic injury. Children ranged in age from 1 month to 12 years (Mean 5.43, Median 5, IQR 3–8). Patients were 72.1% Male and 27.9%, Female (Table 1.).

While the catchment area for trauma referrals includes urban and rural environments throughout western Pennsylvania, eastern Ohio, West Virginia, and western New York, over 50% of identified Amish patients came from only four counties: Mercer (14.8%), Jefferson (14.2%), Indiana (13.1%), and Crawford (13.1%).

Most injuries occurred at home (44.2%) or on a farm (31.6%) with an additional 9.2% occurring on the roadway. (Fig. 3.) The most frequent mechanisms were falls (42.6%), followed by animal-related (15.3%), buggy (12.5%), and gun-related (3.3%) (Fig. 4).

Fourteen percent of patients met the criteria for the highest level of trauma activation. Of the 26 Level I activations, 8 were animal-related in nature, 3 were the result of hay hole falls, and 6 were directly related to farm equipment. The median injury severity score (ISS) was 9.58 (IQR 4–14;

Table 1 Demographic Counts

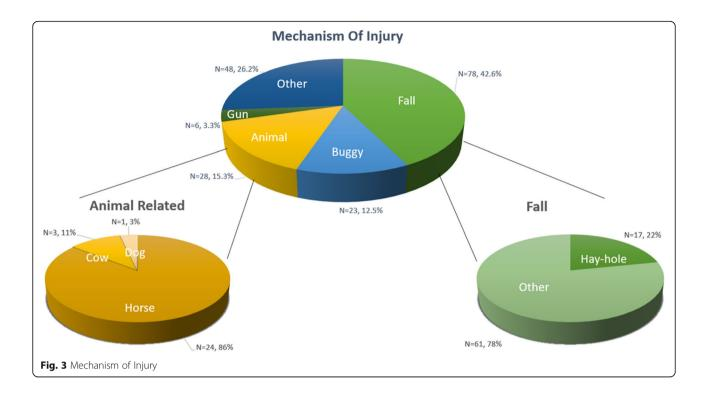
Gender	
Male	132
Female	51
Age (in years)	
< 1	7
1–5	102
6–10	55
11–12	19

range 1 to 35). While the majority of patients (85.8%) had a normal Glasgow Coma Score (GCS), the next most frequent GCS was 3 (7.1% of patients). There did not seem to be a strong correlation between GCS and ISS however, with the 3 patients with the highest ISS (34–35) having a GCS of 14 to 15. Interestingly, the 2 fatally injured patients had ISS of 34 and 26, both with a GCS of 3.

Median in-hospital length of stay was 2 days (IQR 1–3; maximum 44 days). Eighty-six patients stayed 1 day in the hospital, with 20 patients staying greater than 5 days, and only 12 patients staying greater than 10 days in the hospital. Fifty-one patients (27%) were admitted to the intensive care unit, with 20.7% (38 patients) staying from 1 to 3 days. Only 5 patients had an ICU stay longer than 10 days (maximum 33 days). Of those patients admitted to the ICU, 30 (58.8%) had a skull fracture, and 39 (76.5%) had a CNS injury. Of the ICU patients, 15 (29%) suffered injuries to the lungs, and 11(21.6%) suffered axial orthopedic injuries. Mechanism of injury (MOI) for ICU patients included falls (n = 21; 41.2%), of which 7 (13.7%) were associated with a hay hole. The next most frequent MOA for ICU stays was animal-related injuries (n = 11; 21.5%).

Most patients were discharged home (95.6%), and 6 patients (3.3%) were discharged to a rehabilitation center. Two patients died of their injuries: a GSW to the head with an initial ISS of 26, and a blunt head injury with an ISS of 34.

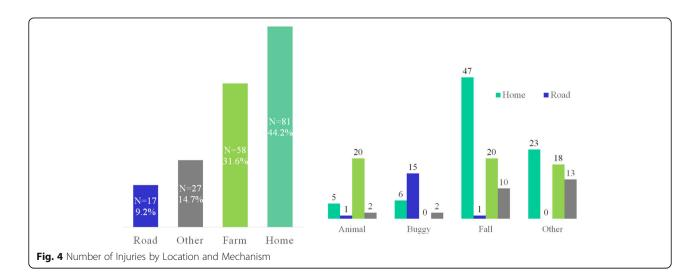
Hay hole falls were a unique source of injury with a high ISS (12; IQR 6–17) (Table 2.) The most commonly injured organ system was neurological with 14 (87.5%) injuries, of which 12 (85.7%) had associated skull fractures. Of these patients, 7 (43.7%) patients spent at least 1 day in the ICU. All patients had a hospital LOS less than 3 days, with a majority (13, 81.2%) staying 2 days or less.



Of the 28 animal-related injuries, a majority (24) involved a horse, with 20 being the result of kicking. The majority of patients (15) were under 5 years of age. Animal-related injuries were associated with the longest LOS (3 days; IQR 1–4.75). Eleven (36.6%) patients spent at least 1 day in the ICU. There was a median ISS of 12 (IQR 5–16) with a maximum ISS of 35, the highest of all patients in the study. Of the 30-total animal-related injuries, 15 (50%) resulted in neurological injuries, 11 of which were skull fractures. Orthopedic injuries were the second most common, with 10 (33.3%) injuries.

# Discussion

The results of our study seem to be in line with the historical findings surrounding the etiology of trauma in pediatric patients. More specifically, our data support the epidemiological data surrounding the pediatric Amish population, with the most frequent mechanisms of injury being falls, followed by animal-related injuries, and buggy/ transportation injuries. Most likely due to their high agrarian lifestyle, our study identified farm-related mechanisms of injury common in this population. In comparison to the non-Amish population, however, in which a majority



Mechanism of Injury	ISS (IQR)	LOS (IQR)
Falls	9 (4–14)	1.00 (1.00-2.00)
Falls: Hay-hole	12 (6–17)	1.83 (1.00-2.00)
Buggy	9 (4–10)	2.00 (1.00-2.00)
Animal-Related	12 (5–16)	3.00 (1.00-4.75)

of injuries are due to equipment (Cogbill et al. 1985), a large amount of farm-related injuries were due to falls or animals. Like a previous study of the epidemiology of pediatric Amish trauma, our study identified hay hole falls as a significant and unique source of injury with a corresponding high ISS.

Our study highlights potential areas for intervention and prevention. Both falls, and animal-related injuries make up a large portion of the injuries in the pediatric Amish population. Previous data from Penn State had identified the hay hole as a unique area for potential intervention, and with the support of the Pennsylvania Amish Safety Committee, a hay hole cover was developed that was both culturally appropriate as well as feasible for the community. Initial data from the dispersion of these covers was encouraging, with them being well received and utilized by the Anabaptist community. Our data suggest that while hay hole falls are a significant source of trauma, animal-related injuries result in a longer length of stay, identifying another potential area for intervention. Previously, multiple strategies have been aimed at pediatric farm-related injuries, but there has been little data published on the long-term effects of such intervention. One systematic review found some effectiveness in regards to short term knowledge in school-based programs and safety day camps aimed at the intervention of acute pediatric agricultural injuries, but mixed results were seen with farm-based interventions (Hartling et al. 2004). This study also found that retention and knowledge acquisition improved if accompanied by education on pediatric developmental stages and/or a farm visit from a dedicated safety specialist.

Any potential intervention strategy would necessitate a partnership with the Amish and Anabaptist communities. The Trauma and Acute Care Surgery department at Lancaster General Health has piloted interventions such as Annual Farm Safety Days and the Amish Safety Committee, in which Amish leaders meet with a member of the Benedum Trauma Program from Children's Hospital of Pittsburgh, that could serve as potential guides to interventions for our own communities of Amish patients.

## Limitations

There are many limitations to our study. As a level 1 trauma center, our patient population is often higher acuity and thus may not only underestimate the number

of pediatric traumas but also may not illustrate alternative mechanisms not seen at our institution due to their lower acuity. As a quaternary care center, our patient population is more severely injured, and thus may not be the most complete picture of the spectrum of severity of traumatic injuries. However, it is likely that our data are generalizable to the larger Amish community given not only the large percentage of Amish patients seen at our center but also the fact that our findings appear to be in line with findings of previous institutions. However, a multi-institution study or a larger systematic review after further studies have taken place would aid in remedying the small sample size, single geographical area, and possible selection bias.

The methods of selection introduce bias. Since at present there is no reliable way to select Amish patients from the trauma registry, our study utilized a series of "select in" methods to construct our data population. Our use of "Self-Payer Insurance" as the primary selection criteria is reasonable, however, given it has been established previously that the Amish community generally do not carry health insurance, and instead pay out of pocket, thus labeled in our system as "self-payer".

# Conclusion

The majority of injuries among Amish children are due to falls. Hay hole falls and animal-related injuries result in the highest ISS and longest LOS. These findings identify the farm as a potential target for culturally appropriate interventions for risk modification.

We hope to use the data collected from this study to inform future studies, including outreach and educational interventions aimed at reducing the incidence of traumatic injuries and mitigating the severity of injuries that occur.

### Abbreviations

Al: Already included in previous inclusion criteria; CHP: Children's Hospital of Pittsburgh; GCS: Glasgow Coma Scale; ICU: Intensive Care Unit; IQR: Interquartile Range; ISS: Injury Severity Scale; MOA: Mechanism of Action; MVC: Motor Vehicle Collision

#### Acknowledgments

The authors would like to thank the members of the Benedum Trauma Program, whose diligence in trauma data collection was considerable and appreciated: Christine Perlick, Shannon Shoemaker, Kathleen Oxenreiter, Marianne Miller, Majorie Vinski and Melinda Gallagher. We would also like to thank our clinical research coordinator, Min Shi.

#### Authors' contributions

JH, AK, BG conceived the research idea and developed the project. AK and JH collected and screened the dataset. SS programmed and analyzed and statistically interpreted the findings. All authors read and approved the final manuscript.

#### Funding

The authors received no financial support for the research, authorship, or publication of this article.

# Availability of data and materials

Study data for the research resides at the Benedum Pediatric Trauma Program in the Division of Pediatric General and Thoracic Surgery at UPMC Children's Hospital of Pittsburgh, University of Pittsburgh.

## Ethics approval and consent to participate

Ethical approval was obtained from the University of Pittsburgh Institutional Research Board under exempt review, PRO18100096.

## Consent for publication

Not applicable.

## **Competing interests**

The authors declare that they have no competing interests.

### Author details

<sup>1</sup>UPMC Children's Hospital of Pittsburgh, 4401 Penn Avenue, Faculty Pavilion, 07-63, Pittsburgh, PA 15224, USA. <sup>2</sup>Department of Pediatrics, University of Washington Affiliated Hospitals, Seattle, WA 98195, USA. <sup>3</sup>Hasbro Children's Hospital, Warren Alpert Medical School of Brown University, 2 Dudley Street, Suite 190, Providence, RI 02905, USA.

# Received: 10 September 2019 Accepted: 14 November 2019 Published online: 17 December 2019

#### References

- Batra EK, Gross BW, Jammula S, Bradburn EH, Baier RD, Reihart MJ, Murphy D, Moyer K, Hess J, Lackmann S, Miller JA. Preliminary results of a novel hayhole fall prevention initiative. J Trauma Acute Care Surg. 2018;84(2):295–300.
- Center for Disease Control. 2015 CDC childhood injury report. Retrieved from https://www.cdc.gov/safechild/child\_injury\_data.html
- Children's Safety Network Report on Preventing Adolescent Injury: The Role of Health Plans. Retrieved from https://www.nihcm.org/pdf/lnjurylssueBrief.pdf. Accessed Sept 2019.

Cogbill TH, Busch HM, Stiers GR. Farm accidents in children. Pediatrics. 1985;76(4):562-6.

- Engbrecht BW, Kulaylat AN, Dias M, Kendig JW, Cilley RE. Childhood injuries due to hay-hole falls: a 19-year experience at a rural pediatric trauma center. Pediatr Emerg Care. 2016;32(7):455–8.
- Fisher KM, Hupcey JE, Rhodes DA. Childhood farm injuries in old-order Amish families. J Pediatr Nurs. 2001;16(2):97–101.
- Hartling L, Brison RJ, Crumley ET, Klassen TP, Pickett W. A systematic review of interventions to prevent childhood farm injuries. Pediatrics. 2004;114(4):e483–96.
- Hubler CL, Hupcey JE. Incidence and nature of farm-related injuries among Pennsylvania Amish children: implications for education. J Emerg Nurs. 2002;28(4):284–8.
- Jones MW. A study of trauma in an Amish community. J Trauma. 1990;30(7):899–902.
- Kraybill DB, Johnson-Weiner KM, Nolt SM. The Amish. Baltimore: Johns Hopkins University Press; 2013.
- Rohrer K, Dundes L. Sharing the load: Amish healthcare financing. InHealthcare 2016 4, no. 4, p. 92. Multidisciplinary Digital Publishing Institute.
- Tevis C. Downsizing farm chores. Successful farming. 1994;92(2):48–50. Vitale MA, Rzucidlo S, Shaffer ML, Ceneviva GD, Thomas NJ. The impact of
- pediatric trauma in the Amish community. J Pediatr. 2006;148(3):359–65. Young Center for Anabaptist and Pietist Studies, E. C. (2017). Twelve Largest
- Amish Settlements, 2017. Retrieved from http://groups.etown.edu/ amishstudies/statistics/largest-settlements/.

## Publisher's Note

Springer Nature remains neutral with regard to jurisdictional claims in published maps and institutional affiliations.

#### Ready to submit your research? Choose BMC and benefit from:

- fast, convenient online submission
- thorough peer review by experienced researchers in your field
- rapid publication on acceptance
- support for research data, including large and complex data types
- gold Open Access which fosters wider collaboration and increased citations
- maximum visibility for your research: over 100M website views per year

#### At BMC, research is always in progress.

Learn more biomedcentral.com/submissions

